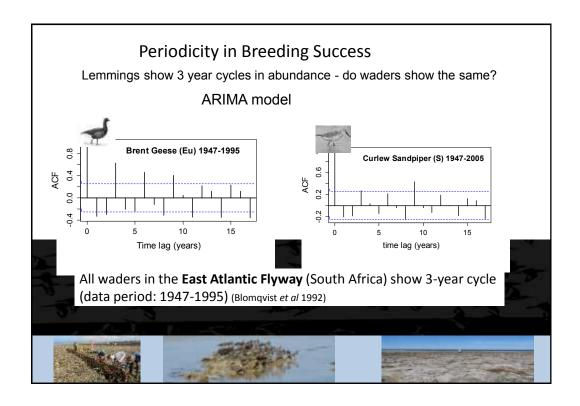
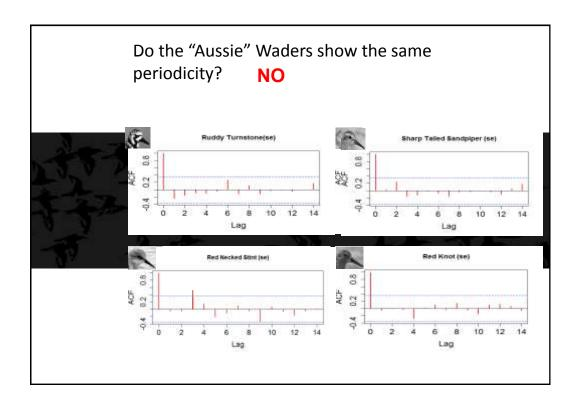
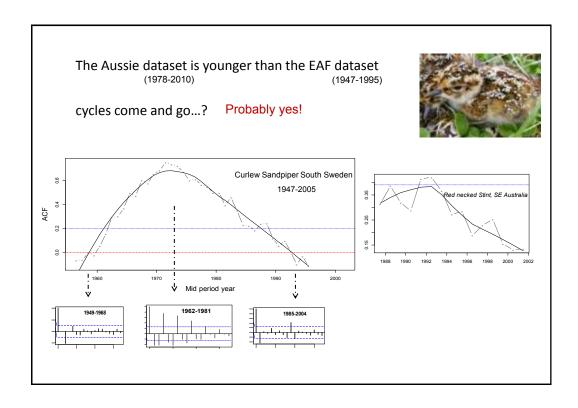


Juvenile proportions and predation pressure	
Species SEA	Predation pressure Odd Ratios (~effect size)
Curlew Sandpiper	-
Ruddy turnstone	0.63**
Red necked stint	1.18**
Sharp-tailed sandpiper	0.81**
red knot	0.65**
Bar-tailed Godwits	0.75**
Species NWA	
Curlew Sandpiper	0.72**
Red necked stint	1.36**
red knot	2.26**
Bar-tailed Godwits	0.74**
Curlew sandpiper EAF	0.44**







## Discussion

No correlation in juvenile % between Aussie waders No major driver (lemmings) of breeding success Different ecology and distribution across the Arctic

Weak correlation with lemming cycles in Aussie waders
Unsynchronised lemming cycles across Arctic
Lemming cycles are fading (as suggested for Europe in Ims et al, 2008)





